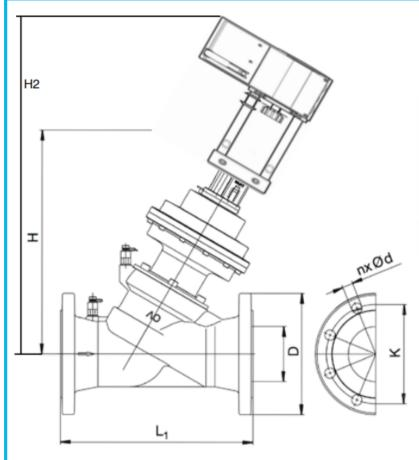
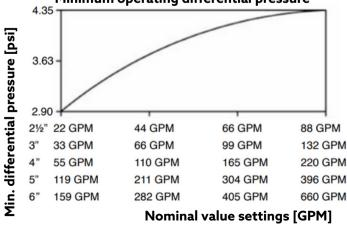
# oventrop

## Cocon QFC Pressure independent control valve



Size	L1	н	H2	D	К	NxØd
2 ½"	11.42	15.57	25.38	7.28	5.50	4 x 0.75
3″	12.20	15.16	25.97	7.87	6.0	8 x 0.75
4″	13.78	15.94	26.76	8.66	7.50	8 x 0.75
5″	15.75	20.47	30.54	9.84	8.50	8 x 0.88
6″	18.90	20.47	30.54	11.22	9.50	8 x 0.88



Minimum operating differential pressure



#### **Product specification** Function:

The Oventrop pressure independent control valve Cocon Q maintains a valve authority of 100% and the desired flow over a wide range of differential pressures. The Cocon Q is ideal for variable flow applications and makes selection and commissioning easy. Select the valve with the flow range that satisfies the desired flow rate, and set the design flow rate on site with a guick turn of the hand wheel.

The valve is used for the hydronic balancing and temperature control of appliances or sections of the system in chilled ceiling, fan-coil, convector, central heating, and surface heating systems.

Performance data:

Maximum working temperature:	250°F (120°C)
Minimum working temperature:	14°F (-10°C)
Maximum working pressure:	232 psi (16 Bar)
Maximum differential pressure:	60 psi (4 Bar)
Minimum differential pressure:	2.9 to 4.35 psi
	(0.2 to 0.3 Bar)

Flow accuracy: Positioning accuracy: Close-off pressure with 1158030: +/- 10% 1 GPM 232 psi

#### Item numbers:

With test points

Size	Flow range	Item number		
21⁄2"	22 - 88 GPM	167 61 51		
3"	33 - 132 GPM	167 61 52		
4"	55 - 220 GPM	167 61 53		
5"	119 - 396 GPM	167 61 54		
6"	158 - 660 GPM	167 61 55		

#### Accessories:

Lead sealing locking wire:

O	ven <sup>®</sup>	trop	Corporation	

P: (860) 413-9173 F: (860) 413-9436 PO Box 789, 45 Russell Road East Granby, CT 06026

office@oventrop-us.com www.oventrop.com

108 90 91



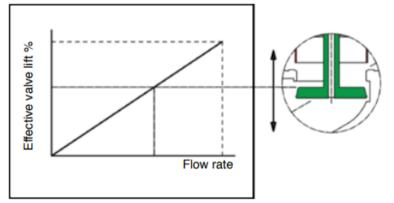
## Cocon QFC Pressure independent control valve

## Legend:

- 1. Diaphragm unit
- 2. Control unit
- 3. Flow unit

nit		st.	A B	
		M		A A
p1	a la	II G	20	εq
	AC	X	-2	

### Valve characteristic line





#### **Construction:**

The Cocon Q has a cast iron body and the brass components are alloyed to resist dezincification (DZR). No dielectric fittings are required for installation. The valve stem is stainless steel and the flexible components are made of EPDM and PTFE. The Cocon Q offers a hand wheel mounted inline with the actuator. The valve has integral selfsealing ports for measuring differential pressure and fluid temperature using standard pressure and temperature test probes. Test ports are located on the same end and on the same side of the valve. Test ports are spaced 1.0 inch apart and extend 1.5 inches from the valve body. The Cocon Q includes a locking clip stop to ensure the balanced position while in operation and to prevent hand wheel repositioning after setting.

P: (860) 413-9173 F: (860) 413-9436 PO Box 789, 45 Russell Road East Granby, CT 06026

office@oventrop-us.com www.oventrop.com